

SEVILLE SPAIN



INFORMATION FOR PARTICIPANTS



Index

| The Venue | | 3 |
|-------------|-------------------------|---|
| • | How to get to | |
| Conference | e | 5 |
| • | Conference Registration | |
| • | Information Point | |
| • | Coffee Breaks | |
| • | • Lunch | |
| • | • Internet Access/WIFI | |
| • | • Luggage | |
| Program | | 7 |
| • | Oral Contribution | |
| • | Conference proceedings | |
| • | Distribution rooms | |
| • | Poster Session | |
| • | • Invoice | |
| • | • Certificate | |
| Social Ding | ner | 9 |



The Venue

The conference will be held in NH Collection Sevilla, formerly known as NH Central Convenciones, hotel has a privileged position in Seville's financial and business district. The historical area is a short walk away.



Address: Avda Diego Martinez Barrio, 8, 41013 Seville - Spain

The NH Colletion Sevilla is:

- 2 metro stops or a 15-minute walk to the historical district
- Next to a shopping and leisure area featuring the mall, Nervión Plaza, and El Corte Inglés, plus cinemas, bars and restaurants
- Direct access to the SE-30 ring road, and less than 10 minutes from Santa Justa train station

HOW TO GET TO

By Plane:

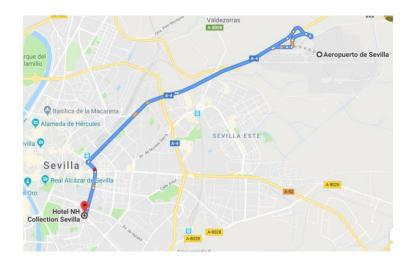
There is a bus service available connecting airport and the city centre.

Línea EA: Airport Special

The Seville urban transport line between Plaza de Armas, in the city centre, and the airport, with stops at convenient points, including the **Santa Justa rail and AVE station**. The journey takes **about 35 minutes**.

One-way ticket: 4€

You can also take a taxi at the same airport. The taxi fare cost form airport is about 22,20€ - 24,75€

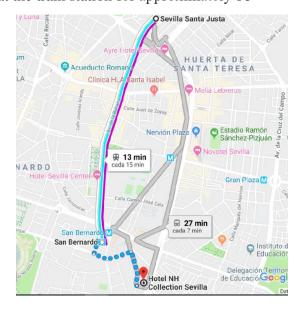


By Train:

If you come from <u>Santa Justa train station</u> you can take the bus line 32 at Kansas City (Céfiro) stop, and get off at Alcalde Juan Fernández (El Plantinar) stop. Then go for a 5 minutes walk to the hotel.

City bus line C2 (purple color) stops 10 minutes on foot from the hotel, on the same street.

You can also take a taxi at the train station for approximately 8€





General Information

The registration desk will be open:

- On Sunday, February 23th from 3:30 PM to 6:30 PM
- On Monday, February 24th from 8:00 AM to 8:45 AM

The registration desk will be on the Hotel's lobby.

WELCOME RECEPTION

A welcome reception drink will be served on Sunday, February 23th, from 5:45 PM to 6:15 PM at the Hotel's lobby.

WORKSHOP: How to make high efficiency stable perovskite solar cells

Only a few groups in the world can reproduce greater than 20% efficiencies on cells architecture.

Professor Michael Saliba is a top world class researcher in the formulation of stable and high efficiency compositions that allow him to produce high-efficiency solar cells with high reproducibility.

Now you have a chance to share the insights and techniques necessary on Sunday, February 23th at 4:00 at Alanda room.

EDITORS' WORKSHOP

An Editors' Workshop will take place on Sunday, February 23th at 5:00 p.m. at Alanda room.

The aim of this workshop is to discuss the key role of scientific publishing nowadays. We will have the chance to openly talk about this topic with expert editors from major journals of the field of perovskite solar cells and optoelectronics, and all the interested attendants.



To focus of the discussion it will be:

- 1. The competition between journals.
- 2. The point of view of authors.
- 3. In the interest of science

INFORMATION POINT

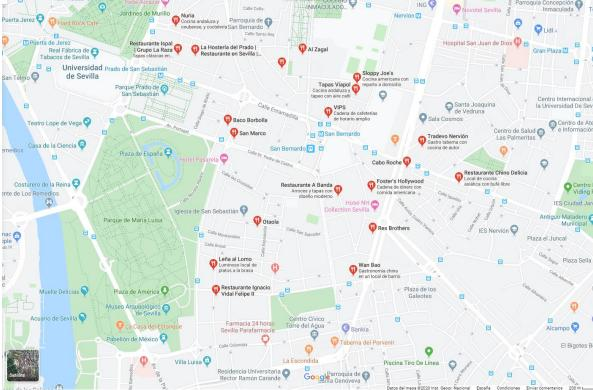
The information point will be located at the Hotel's lobby during conference hours.

COFFEE BREAKS

Light coffee service will be served during the morning breaks, from 10:30 a.m to 11:00 a.m. at the Hotel's lobby.

LUNCH

Please, choose a place of your election from the generous offer of the city restaurants.



Punctually in afternoon sessions is a must.



INTERNET ACCESS/WIFI

NIPHO Conference provides you wireless access to the Internet. Password and access will be available at the registration desk.

LUGGAGE

Please avoid entering the conference room with any luggage. The nanoGe team will not be responsible for any luggage. Do not leave luggage unattended.

Program

The latest version of the program is always available online and you can also download a PDF version at https://www.nanoge.org/NIPHO20/program/program

ORAL CONTRIBUTIONS

Standard Audio Visual Package at the conference rooms: LCD projector, screen and wireless microphone.

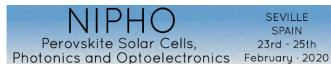
Presentation Times:

Invited Speakers are scheduled for 30 minutes (25 minutes talk + 5 minutes questions).

Contributed presentations are scheduled for 15 minutes (12 minutes talk + 3 minutes, questions); check your slot at the symposium schedule for timing.

The organization wants to encourage the symposia debates and questions; therefore, it is necessary to strictly respect the time for discussions.

Speaker preparation: The speakers will be able to check the presentation onsite no later than the "break" immediately preceding the session. Break, in this sense, is the period of time before the first-morning talk and during the lunch or coffee breaks. Please come with sufficient time in





advance. Authors must provide to the assistant a USB memory with the presentation or bring their own laptop.

Audio Visual Assistance: There will be an assistant if any problem arises in each room.

Advise: Before you start designing your next presentation, make sure you know what size your slides should be for an optimal viewing experience. Specifications: Screens (3x2 meters) and projectors (3500 Ansi).

CONFERENCE PROCEEDINGS

A new tool for far scientific communication and diffusion is available for any participant with an abstract contribution. nanoGe has prepared this tool as a service to the scientific community to ensure that conference communication obtains rapid impact and visibility.

Now you can find online and open access, the scientific contents of nanoGe conferences. All abstracts are published online as separate papers. Check it at http://www.nanoge.org/nanogeconference-proceedings

List of rooms according to sessions Room Alanda (1.4)

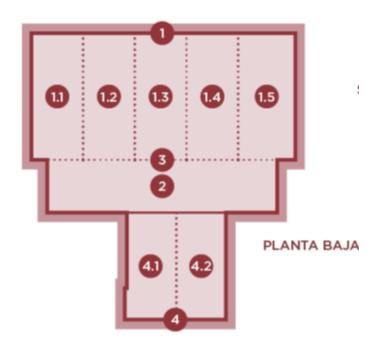
Invited Speakers Sessions: 1, 2, 3, 4 Parallel sessions A, C, E, G

Room Almenara (1.5)

Opening Workshop Editors Parallel sessions B, D, F, H

Rooms Marbella and Malaga (4.1 & 4.2)

Poster session



SEVILLE SPAIN 23rd - 25th February · 2020



POSTER SESSION

Poster sessions will take place on February 24^{th} from 5.00~pm-7:00pm at Marbella and Malaga rooms.

Important: You can hang your poster up from February 24th at 9.00am. You need to remove your poster immediately after the poster session.

*Poster awards will be announced during the conference

INVOICE


Invoice can be downloaded from the NIPHO20 Conference Website. Please go to your account and then to "User Menu". You will find a section entitled "My Documents" from where you can download these documents.

CERTIFICATE

The Certificate will be sent directly to your email once the Conference has finished and the organization has checked that you have attended the meeting.

Social Dinner

The Social dinner will consist of a cocktail buffet (with vegan options) that will take place on February 24th 2020, at 20:30h, at El Mirador de Sevilla Restaurant. Don't forget to purchase your ticket in advance.







Address: 5th Floor of Hotel Vincci La Ravida.

Calle Castelar 24, 41001 Sevilla.

You can arrive to the restaurant from venue by public transport:

Walk 8 minuts aprox. from NH Collection to San Bernanrdo tramp stop line T1.

Get off at the Plaza Nueva stop (16 min. aprox. – 4 stops)

Walk 4 minuts aprox. (350m) and arrive to El Mirador de Sevilla

